
## Beaver Valley Skad-epark Concept Model - Site Plan & Context





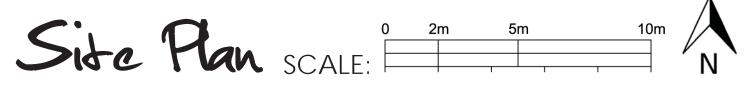
## Skatepark Features

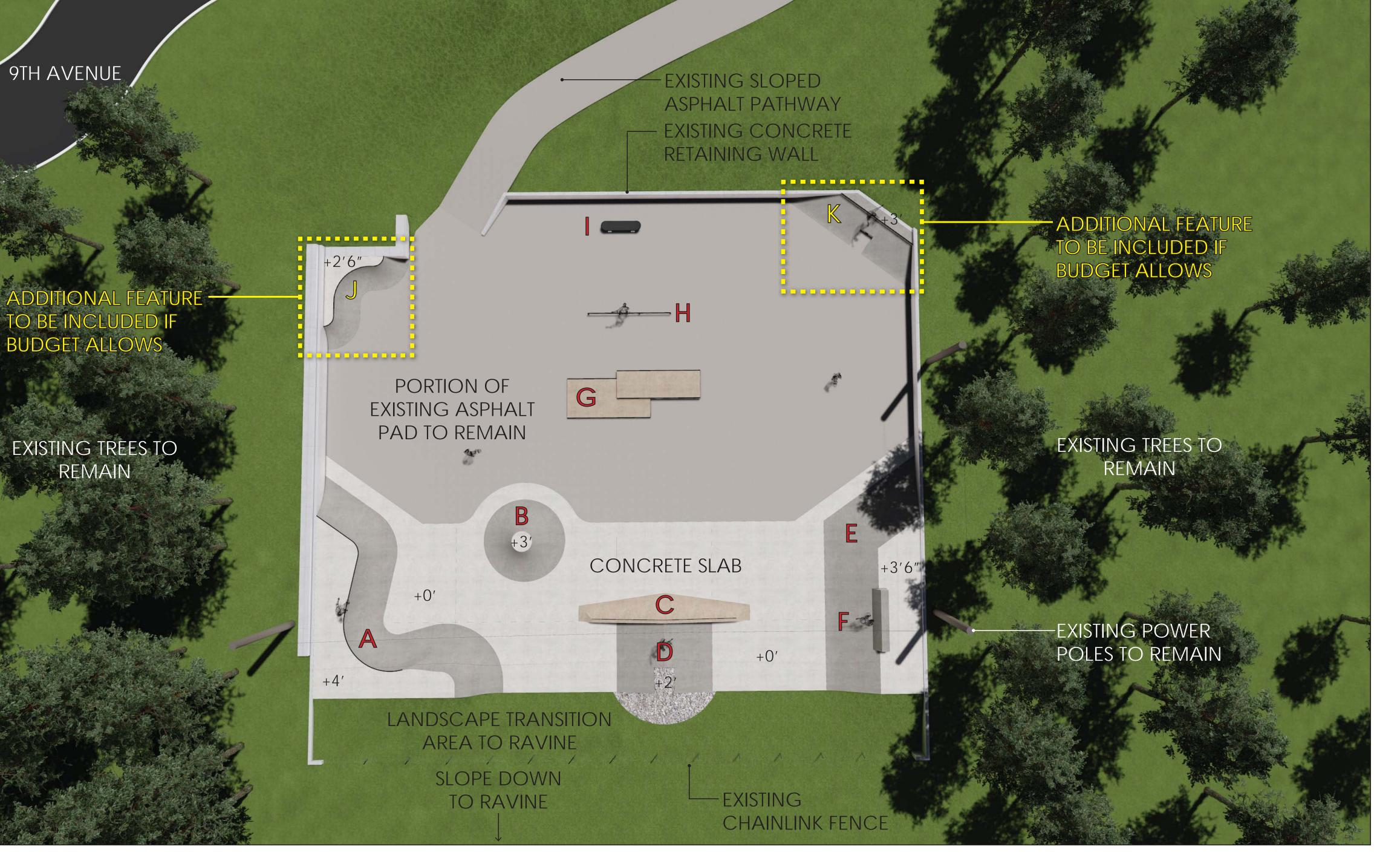
- A DROP-IN/TURNAROUND QUARTERPIPE WITH HIP, POCKET & ROLL-IN
- **B** VOLCANO FEATURE
- C ROOFTOP LEDGE/SLAPPY BANK
- D WEDGE-TO-WEDGE WITH LANDSCAPE GAP
- E BANKED HIP FEATURE
- F BANK-TO-BARRIER
- G MANUAL PAD/LEDGE COMPLEX INSET INTO ASPHALT
- H FLATBAR FEATURE INSET INTO ASPHALT
- CUSTOM 'SKATEBOARD' SEATING BENCH
- J DIY STYLE TRANSITION POCKET
- K BANK-TO-LEDGE WITH DRAINAGE GAP





















August, 2016 www.newlineskateparks.com


















August, 2016 www.newlineskateparks.com










## Beaver Valley Skadepark Concept Model - Detail Views



























www.newlineskateparks.com







